

BOTTOM LINE – SCHOOL AND JUSTICE OUTCOMES INTERTWINED

Youth with Discretionary Suspensions at Increased Risk of Contact with Justice System

Risk of Justice System Contact







Not Suspended

Discretionary Suspended

Source: Fabelo, T., M. D. Thompson, M. Plotkin, D. Carmichael, M.P. Marchbanks and E.A. Booth. 2011. Breaking Schools' Rules: A Statewide Study of How School Discipline Relates to Students' Success and Juvenile Justice Involvement. New York: Council of State Governments Justice Center. http://nowledgecenter.cs.org/kc/councept/breakings-schools-rules-statewide-study.

New York City School-Justice Partnership Task Force Report and Recommendations, presented at release 5/30/13.

BOTTOM LINE – SCHOOL AND JUSTICE OUTCOMES INTERTWINED

Youth with First Arrests at Increased Risk of Dropping Out

Risk of Dropping Out



VS.

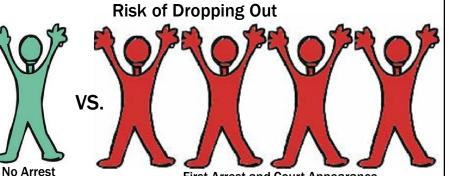


Source: Sweeten, Gary. 2006. "Who Will Graduate Disruption of High School Education by Arrest and Court Involvement." Justice Quarterly, 23(4): 462-480.

New York City School-Justice Partnership Task Force Report and Recommendations, presented at release 5/30/13.

BOTTOM LINE – SCHOOL AND JUSTICE OUTCOMES INTERTWINED

Youth with First Arrest and Court Appearance at Greater Risk of Dropping Out



First Arrest and Court Appearance

Source: Sweeten, Gary. 2006. "Who Will Graduate Disruption of High School Education by Arrest and Court Involvement." Justice Quarterly, 23(4): 462-480.

New York City School-Justice Partnership Task Force Report and Recommendations, presented at release 5/30/13.

BOTTOM LINE – SCHOOL AND JUSTICE OUTCOMES INTERTWINED

Youth with Juvenile Court Involvement at Greater Risk of Future Adult Criminal Records


Risk of Adult Criminal Records

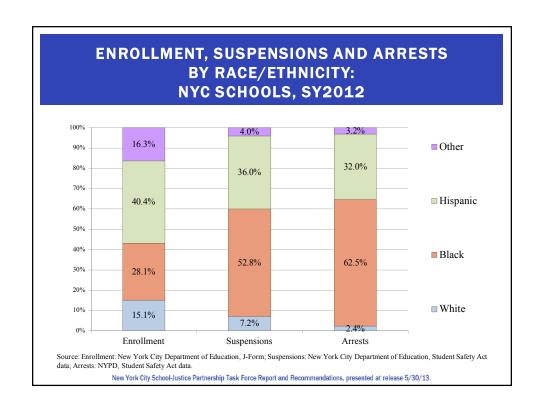




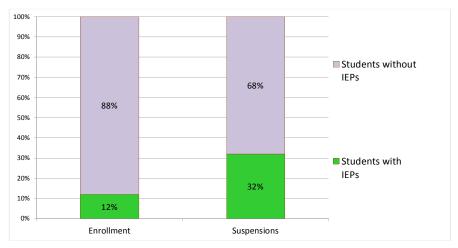
Source: Gatti, U., R. Trembley and F. Vitaro. 2009. "Latrogenic effect of juvenile justice." *Journal of Child Psychology and Psychiatry*. 50(8): 990-998.

New York City School-Justice Partnership Task Force Report and Recommendations, presented at release 5/30/13.









Source: NYC Department of Education, School Safety Act data.

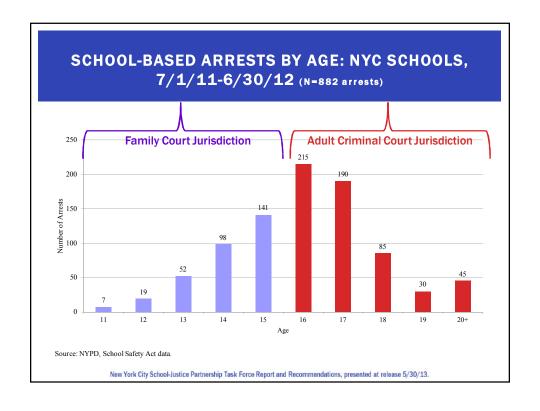
New York City School-Justice Partnership Task Force Report and Recommendations, presented at release 5/30/13.

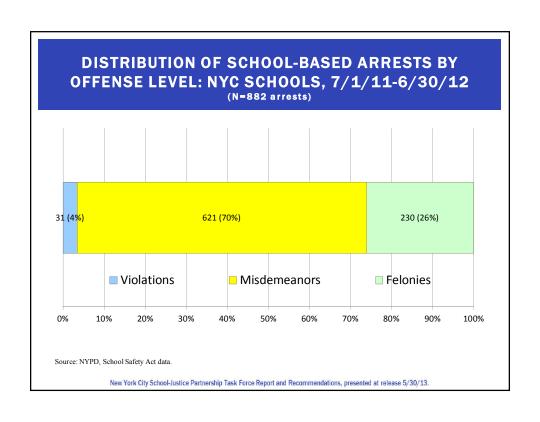
DISPROPORTIONALITY

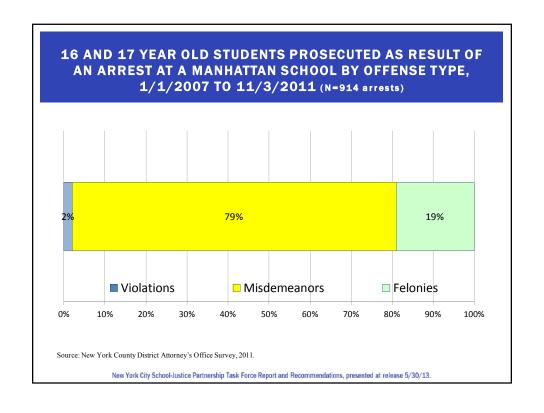
- Black students compared to White Students
 - 4x more likely to be suspended
 - **14x** more likely to be arrested
- Hispanic students compared to White Students
 - 2x more likely to be suspended
 - 5x more likely to be arrested
- Students receiving special education services compared to students not receiving services
 - 4x more likely to be suspended

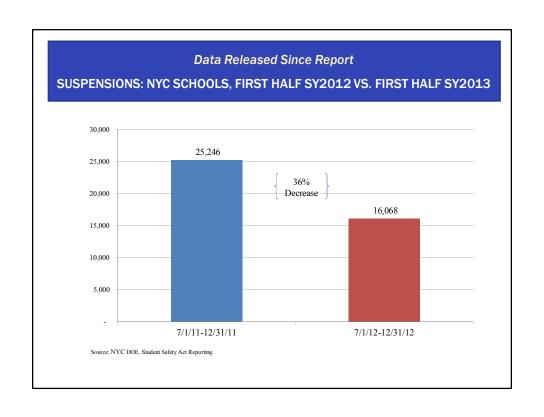
Source: NYS Permanent Judicial Commission on Justice for Children. 2012. Relative Risk Analysis of SY2012 School Safety Act data.

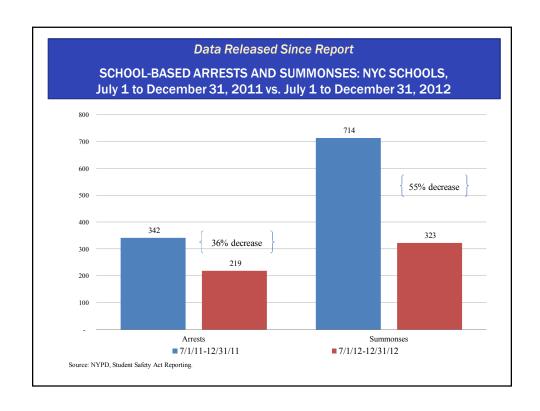
New York City School-Justice Partnership Task Force Report and Recommendations, presented at release 5/30/13.





























We are especially grateful to The Atlantic Philanthropies and Skadden, Arps for making this work possible!



